

Group Risk Report 2019 for Arbejdernes Landsbank

Contents

Risk management	
Overall risk management	0
Management declaration	0
Risk management organisation	0
Organisation chart for risk management	0
Reporting overview	0
Capital and solvency need	
Capital management	0
Own funds	0
Capital requirement (8%)	
Solvency need	
Combined capital buffer requirement	
Excess cover in relation to	
the total capital requirement	
MREL requirement	
Future capital adequacy rules	
Leverage ratio	
Overview of capital,	
risk exposure and ratios and key figures	
Credit risk	
Credit risk	
Credit risk on Group customer loans	2
Credit risk on credit institutions	2
Impairments and provisions on	
loans and guarantees	2
Counterparty risk	2
ECAI	2
Market and liquidity risks	
Market risk	2
Interest-rate risk outside the trading portfolio	
Shares etc. outside the trading portfolio	
Liquidity risk	
Encumbered assets	
Other risks	
Operational risk	
Other risks	
Appendices	

Overall risk management

The aim of the Group Risk Report is to provide an insight into internal risk management at Arbejdernes Landsbank and into the approach to reviewing and managing risk.

This risk report has been prepared in accordance with Articles 431-455 of Regulation No. 575/2013 (CRR) as well as the Executive Order on Calculation of Risk Exposures, Own Funds and Solvency Need.

The Group Risk Report covers:

- Strategies and procedures for risk management
- The structure and organisation of risk management
- The scope and nature of systems for risk reporting and measurement
- Policies for hedging, reducing and monitoring risk

Furthermore, the report includes information about risks and risk management in the annual report of Arbejdernes Landsbank. Reporting pursuant to the disclosure requirements is performed in connection with presentation of the financial statements, whereas the individual solvency need is published quarterly.

The strategy for managing risk is that Arbejdernes Landsbank is to remain a strong financial enterprise for owners and customers alike. Arbejdernes Landsbank focusses on being aware of the risks to which it is exposed and on managing these appropriately.

The information in the Group Risk Report covers the Arbejdernes Landsbank Group (Arbejdernes Landsbank). The Group includes the following companies:

- A/S Arbejdernes Landsbank (parent company)
- AL Finans A/S (subsidiary)
- Handels ApS Panoptikon¹ (subsidiary)

Both subsidiaries are fully owned by the parent company A/S Arbejdernes Landsbank. Activities in AL Finans A/S are based on funding from the parent company. There are no differences between the consolidation basis for accounting purposes and consolidation in accordance with the CRR. Unless otherwise explicitly stated in the report, the information pertains to the whole Group.

The basis for the overall structure of risk management at Arbejdernes Landsbank is as follows:

- Risk policies and guidelines for the Executive Management established by the Board of Directors
- The Audit and Risk Committee established by the Board of Directors assesses whether the internal-control, audit, risk and security systems are working effectively, including an assessment of the internal audit function, the statutory audit and the financial reporting process
- Internal risk committees at Executive Management level
- Risk reports and monitoring, including compliance with policies and guidelines

Arbejdernes Landsbank has a Risk Department managed by the Chief Risk Officer (CRO). The Risk Department is the 2nd line in the risk-management organisation, and it monitors risk management across Arbejdernes Landsbank, including correct identification, measurement, handling and reporting of all significant risks.

At least twice a year, the Risk Department prepares a report to the Board of Directors and the Executive Management regarding Arbejdernes Landsbank's risks, and the report includes assessments by the CRO as well as possible recommendations. The Risk Department includes an independent compliance unit managed by the Head of Compliance. This unit is responsible for independent reporting to the Executive Management and the Board of Directors. Monitoring IT security also falls under the Risk Department.

Measures to protect Arbejdernes Landsbank from being abused for money laundering and/or financing of terrorism are anchored in an independent department to ensure a high level of focus (the AML Department).

The Credit Departments at the Bank and in the Bank's subsidiary AL Finans A/S, respectively, are responsible for day-to-day risk management (1st line) of credit risk in the Bank's branches and in AL Finans A/S. The Credit Department ensures compliance with the credit strategy as well as the credit policy. The department also coordinates branch contact as well as credit advisory services for processing individual cases.

The Risk Department is responsible for the calculation of the framework for market and liquidity risks.

Management of operational risk is rooted in the individual business units in order to ensure efficient handling of events which have caused, or may potentially cause, operational losses. Arbejdernes Landsbank has systems to identify risk events of an operational nature and, other than reporting

¹ The Handels ApS Panoptikon subsidiary is currently inactive.

for managerial purposes, these systems are used to implement continuous improvements of procedures and contingency plans. The Finance Department is responsible for management reporting, updating risk assessments and following up on compliance with policies.

The Board of Directors and the Executive Management receive regular reports on developments in risk at Arbejdernes Landsbank. At least once a year, the Board of Directors assesses whether the risk policies need to be changed.

If activities in new areas are under consideration, the nature and scope of these will be discussed by a forum comprising the Executive Management and Deputy Bank Directors. A risk analysis is prepared before any recommendation is made to the Board of Directors to enter into specific business or to adjust previously completed instructions. The CRO will be involved if the decisions concern acceptance of new or significant risks for Arbejdernes Landsbank. If adjustments to the range of products and/or services offered are being considered, this will be subject to the procedure agreed via the Prices and Products Committee.

There is focus on maintaining up-to-date IT systems in order to support risk management in significant business areas, and to quantify the size of the risks to which Arbejdernes Landsbank is exposed at any time.

Internal Audit (3rd line) is responsible for carrying out independent audit of risk management by Arbejdernes Landsbank, including the internal controls and monitoring of the risk area. Internal Audit reports on its activities and results to the Board of Directors as well as the Audit and Risk Committee.

Management declaration

Pursuant to Article 435(1) of the Capital Requirements Regulation (CRR), on 18 February 2020, the Board of Directors and the Executive Management of Arbejdernes Landsbank approved Arbejdernes Landsbank's Group Risk Report for 2019.

In the assessment of the Board of Directors, the risk management of Arbejdernes Landsbank complies with current regulations and standards and provide assurance that the risk management systems put in place are adequate with regard to the profile and strategy of Arbejdernes Landsbank.

In the assessment of the Board of Directors, the description of Arbejdernes Landsbank and the Group's overall risk profile associated with the business strategy, business model and financial ratios and key figures provides a comprehensive view of the risk management, including how the risk profile interacts with the risk tolerance set by the Board of Directors.

The assessment by the Board of Directors was carried out on the basis of the business model and strategy adopted by the Board of Directors, and reporting presented to the Board of Directors by the Executive Management, internal and external audit, the CRO and the Head of Compliance, as well as on the basis of any supplementary information or statements obtained by the Board of Directors.

The overall requirements for individual risk areas associated with Arbejdernes Landsbank's business model are realised through the individual risk policies.

A review of the Board of Directors' guidelines and the authority transferred to the Executive Management shows that the actual risks are within the limitations laid down in the individual policies. The underlying guidelines and the authority transferred onward by the Executive Management are within the limitations of this authorisation.

Thus, the Board of Directors assesses that the business model, policies, guidelines and the actual risks within the individual areas of activity are in alignment.

The business model describes who Arbejdernes Landsbank's customers are, what Arbejdernes Landsbank wants to offer them, and how, commercially and organisationally, Arbejdernes Landsbank intends to realise long-term strategic goals, thus creating value for customers, employees and owners.

Arbejdernes Landsbank aims at a profitable business model based on product pricing which reflects the risk and the capital commitments accepted by Arbejdernes Landsbank as well as an overall assessment of the scope of business with customers and counterparties. Arbejdernes Landsbank aims to maintain an appropriately robust capital base which supports the business model.

Arbejdernes Landsbank's objective is that the excess capital ratio at Bank level as well as Group level compared with the calculated solvency need amounts to at least 6.5 percentage points. At the end of 2019, the excess cover amounted to 9.8 percentage points for the Group and 9.6 percentage points for the Bank.

The maximum risk tolerance decided by the Board of Directors is managed via the limits laid down in the individual policies and Executive Management guidelines.

Moreover, the Board of Directors considers the limits set in the supervisory diamond from the Danish FSA, see table 1, which shows the maximum limit values allowed as well as the Bank's compliance at the end of 2019.

Table 1 Benchmarks from the Danish FSA at the end of 2019

	The supervisory diamond	Bank compliance
Funding ratio	< 1	0.4
Liquidity benchmark	> 100%	252.2%
Sum of the 20 largest exposures	< 175%	65.4%
Lending per annum	< 20%	3.5%
Commercial property exposure	< 25%	3.2%

Disclosure requirements regarding management systems, see Article 435(2), points a-d of the CRR, are described on pp. 21-29 of the 2019 Annual Report, and on Arbejdernes Landsbank's website, https://www.al-bank.dk/om-banken/ fakta-og- historik/ corporate-governance/ (in Danish).

Risk management organisation

The Board of Directors has overall responsibility for defining and managing Arbejdernes Landsbank's risks, see figure 1. This is done on the basis of a business model, a strategy, risk policies and contingency plans. Based on reporting, the Board of Directors regularly follows up on risk management to ensure that it is satisfactory and that Arbejdernes Landsbank is operated responsibly and in accordance with guidelines and policies. The committee established by the Board of Directors and the Audit and Risk Committee contribute to preparing the Board's discussions and decisions with regard to accounting and auditing, and to ensuring the effectiveness of internal control systems and risk management systems.

Special issues of a cross-sectoral nature are treated by a Risk and Liquidity Committee set up by the Executive Management and including the Executive Management as well as the CRO.

A Credit Committee has been set up, tasked to authorise exposures of a certain size, approve impairment levels, approve credit management tools and deal with any other credit-related issues. The Credit Committee consists of the CEO and the Deputy Bank Director responsible for Credit & Debt Collection. The CRO is also a member of the Committee, but has no authority to grant loans.

An Operational Risk Committee has also been established to monitor compliance with policies for operational risk and to support the Audit and Risk Committee in assessing operational risk. The committee includes the Executive Management, the Bank's CFO, the CRO, the Head of Compliance and the IT Director.

In the IT Security Committee, the purpose is to review and provide input on topics and tasks related to IT security and to ensure coordination and knowledge-sharing about IT security initiatives across the Bank. The committee includes the IT Director, the CRO, the Bank's DPO, the Head of Compliance and the Head of IT Security.

The Investment Committee comprises the Executive Bank Director, the Deputy Bank Director for Treasury & Finance, the Bank's CFO and the Head of Treasury. The Bank's CRO participates on an ad hoc basis. The Committee follows up on the Bank's investment within and outside the trading portfolio and reconciles future tactical positioning.

The task of the Case Committee is to discuss cases at the edge of the credit policy as well as cases of principle, but it does not authorise cases. The Case Committee consists of the CEO, the Deputy Bank Directors responsible for Credit & Debt Collection and Business, the CRO and a business director.

The Prices and Products Committee consists of the Bank's five Deputy Bank Directors, the CRO as well as a business director. The committee approves launches of new products and shutting down existing products.

The committee for coordination of 2nd line and 3rd line discusses compliance and risk issues as well as coordination and sharing of risk assessments. The committee is composed of the CRO, the Chief Audit Executive and the Head of Compliance.

The Executive Management of the Bank as well as the Deputy Bank Director responsible for Business and the Deputy Bank Director responsible for Credit & Debt Collection are represented on the Board of Directors of the Bank's subsidiary AL Finans A/S, and they help to ensure that the risk policies of the Group are implemented.

Organisation chart for risk management

Figure 1







1ST LINE OF DEFENCE	2ND LINE OF DEFENCE	3RD LINE OF DEFENCE
Credit Department/Credit Risk Secretariat (Credit risk - Bank)	Risk Department (Group)	Internal Audit (Group)
Credit Department (Credit risk - AL Finans)	Compliance (Group)	
The individual business areas and departments (Operational risk - Group)	Compliance and Risk (AL Finans)	

Reporting overview

Individual solvency need, ICAAP

Assessment and approval of model for calculating solvency need.

Risk policies

Review of risk policies for the individual risk areas and assessment of the need for adjustments.

Follow-up on compliance with risk policy.

Review of contingency plans (capital conservation plans, capital ratio improvement plans, IT contingency plans, and recovery plans).

Projection of the Bank's capital, solvency, and earnings in different macro-economic scenarios (half-yearly).

Benchmark analysis

Benchmarking against comparable banks in selected areas/ratios and

Calculation and assessment of liquidity position and liquidity risk (ILAAP). Overall calculation and assessment of liquidity position and liquidity risk.

Risk report by the CRO

Report about the work of the risk function (three times a year) and overall assessment of the Group's risks and risk management.

Follow-up on the year's risk action plan and review of next year's action plan.

Confirmation that the Group itself can initiate compensatory measures if selected risk indicators exceed set limit values.

CSR report

The CSR report accounts for the Group's corporate social responsibility.

Report on the compliance function's work and the Group's general compliance (half-yearly).

Annual budget

Business and strategic risks are identified in the Group budget preparation process.

Financial statements

Earnings development.

Individual solvency need Assessment of risk profile and calculation of adequate own funds.

Solvency and capital

Solvency and capital statements (monthly).

Developments in loans and guarantees broken down by customer segment, rating code, overdraft, etc., as well as (half-yearly) checks of compliance with credit policy goals and requirements established in the credit policy.

Market risk and financial counterparties

Developments in interest-rate risks and credit-spread risks, as well as share and currency risks compared with frameworks and investment strategy (monthly).

Liquidity risks

Developments in excess cover in relation to the LCR (monthly). Analysis of liquidity in the short and the long terms, including liquidity stress tests (monthly).

Operational risk

Review and assessment of standalone incidents with significance in terms of value. Reporting on IT security forms part of this reporting.

The supervisory diamond

Developments in the Bank's ratios and key figures in relation to the limits in the supervisory diamond (monthly).

Follow-up on risk indicators

Follow-up on yellow-light and red-light indicators in the recovery plan. Indicators concerning capital and liquidity (monthly).

Capital management

Capital management at the Arbejdernes Landsbank Group is set out in plans to ensure compliance, at all times, with current legislation and realisation of internal solvency targets. The legislation concerns:

- Calculation of capital, risk exposures and capital requirements (8% capital requirement)
- Calculation of individual solvency need
- Combined capital buffer requirement

The individual solvency need is described in the Danish Financial Business Act and encompasses any additional capital requirement designed to cover risks which are not adequately covered by the 8% minimum requirement according to the CRR. The combined capital buffer requirement also derives from the CRD IV and entails that the Group must have a capital preservation buffer of 2.5%. Moreover, the Minister for Industry, Business and Financial Affairs may decide to gradually activate a countercyclical capital buffer of up to 2.5%.

In addition to the goals pursuant to current legislation, the Arbejdernes Landsbank Group has set its own capital targets to ensure that the Group has sufficient capital at its disposal to support longer-term goals for growth and risk profile. Furthermore, the capital targets are to bolster the Group to resist economic recession and absorb material unexpected credit losses and price fluctuations on the financial markets.

The Group has made projections under various macroeconomic scenarios, and, in combination with capital preservation plans and solvency improvement plans, these scenarios confirm that the Group has the required financial strength to meet its own objectives for capital buffers. The Group has an objective for a capital ratio that, as a minimum, covers the solvency need, the maximum combined capital buffer requirement of 5.0% as well as an additional buffer of 1.5%. The solvency need amounted to DKK 10.0% at the end of 2019. The target capital ratio is therefore at least 16.5%, and with a capital ratio of 19.8% at the end of 2019, the Group fully meets this target.

Own funds

Table 2 Calculation of Group own funds

	2019	2018
	DKK mill.	DKK mill.
Share capital	300.0	300.0
Revaluation reserves	385.3	454.0
Retained earnings	5,723.8	5,270.2
Proposed dividend	-45.0	-60.0
Intangible assets	-19.3	-18.7
Deductions for prudent valuation	-22.5	-20.7
Capital instruments in financial entities <10%	-155.9	0.0
Capital instruments in financial entities >10%	-443.6	-160.6
Common Equity Tier 1 capital	5,722.9	5,764.3
Additional Tier 1 capital issued	429.0	829.0
Capital instruments in financial entities <10%	-31.2	0.0
Capital instruments in financial entities >10%	0.0	-12.6
Tier 1 capital	6,120.7	6,580.6
Tier 2 capital issued	900.0	0.0
Capital instruments in financial entities <10%	-7.3	0.0
Own funds	7,013.4	6,580.6

During 2019, own funds increased by DKK 432.8 mill. to DKK 7,013.4 mill. This improvement is attributable to provisions from the comprehensive income for the year, excluding proposed dividend, of DKK 400.3 mill. Furthermore, as planned, the Bank has bolstered own funds by a net DKK 500.0 mill. by issuing DKK 900.0 mill. of Tier 2 capital, while at the same time redeeming DKK 400.0 mill. of Additional Tier 1 capital.

Deductions from own funds for investment in financial entities have been increased by DKK 465 mill., most of which is attributable to shares in Vestjysk Bank.

Currently, the Bank has issued Additional Tier 1 capital of DKK 429.0 mill. and Tier 2 capital of DKK 900.0 mill., which has all been sold. The Additional Tier 1 capital complies with the requirements in Articles 52-54 of the CRR and has been recognised as part of equity.

Table 3 Additional Tier 1 capital issued

	2019	2018
Туре	Additional Tier 1 capital	Additional Tier 1 capital
Principal amount (DKK mill.)	0.0	400.0
Own portfolio (DKK mill.)	0.0	0.0
Carrying amount (DKK mill.)	0.0	400.0
Currency	DKK	DKK
Interest rate	CIBOR-6M + 6.75%	CIBOR-6M + 6.75%
Received	2011	2011
Maturity	Indefinite	Indefinite
Possibility for redemption before maturity	Redeemed 23.05.2019	23.05.2019
Subsequent interest rate	CIBOR-6M + 6.75%	CIBOR-6M + 6.75%
Interest on subordinated debt (DKK mill.)	10.4	26.8
Subordinated debt included when calculating Tier 1 capital/own funds (DKK '000)	0.0	400.0
Туре	Additional Tier 1 capital	Additional Tier 1 capital
Principal amount (DKK mill.)	429.0	429.0
Own portfolio (DKK mill.)	0.0	0.0
Carrying amount (DKK mill.)	429.0	429.0
Currency	DKK	DKK
Interest rate (%)	9.059	9.059
Received	2014	2014
Maturity	Indefinite	Indefinite
Possibility for redemption before maturity	22.01.2021	22.01.2021
Subsequent interest rate	CIBOR-6M + 7.25%	CIBOR-6M + 7.25%
Interest on subordinated debt (DKK mill.)	38.9	38.9
Subordinated debt included when calculating Tier 1 capital/own funds (DKK mill.)	429.0	429.0

Tier 2 capital issued

	2019	2018
Туре	Tier 2 capital	Tier 2 capital
Principal amount (DKK mill.)	900.0	0.0
Own portfolio (DKK mill.)	0.0	-
Carrying amount (DKK mill.)	900.0	-
Currency	DKK	-
Interest rate	CIBOR-6M + 3.5%	-
Received	2019	-
Maturity	21.05.2031	-
Possibility for redemption before maturity	21.05.2026	-
Subsequent interest rate	CIBOR-6M + 3.5%	-
Interest on Tier 2 capital (DKK mill.)	18.5	-
Tier 2 capital included when calculating own funds (DKK mill.)	900.0	-

Capital requirement (8%)

The Group's capital ratio was 19.8% at the end of 2019 compared with 20.0% at the end of 2018. The 0.2 percentage-point fall is primarily attributable to an increase in risk-weighted exposures of DKK 2,606.3 mill., of which DKK 1,790.6 mill. is credit risk and DKK 755.4 mill. is market risk.

The Group uses the following methods to calculate the capital ratio:

- The standard method to calculate credit risk
- The standard method to calculate market risk
- The market value method to calculate counterparty risk
- The Basic Indicator Approach to calculate operational risk
- Collateral in the form of securities according to the extended method
- Collateral in the form of mortgages on real property and cash deposits with the Bank

Table 4 Capital requirement (8%)

Exposures with credit risk etc. Exposures to institutions Exposures to companies Retail exposures Exposures secured by mortgages on real property	38.8 373.3 1,108.7	26.0 327.6 1,036.3
Exposures to institutions Exposures to companies Retail exposures Exposures secured by mortgages on real property	373.3 1,108.7	327.6 1,036.3
Exposures to institutions Exposures to companies Retail exposures Exposures secured by mortgages on real property	373.3 1,108.7	327.6 1,036.3
Exposures to companies Retail exposures Exposures secured by mortgages on real property	373.3 1,108.7	327.6 1,036.3
Retail exposures Exposures secured by mortgages on real property	1,108.7 151.4	1,036.3
Exposures secured by mortgages on real property	151.4	,
mortgages on real property		142.0
	43.2	
Exposures in default		44.1
Exposures with particularly high risk	26.2	32.6
Investment associations	0.9	0.8
Share exposures	158.2	157.1
Other exposures	147.7	135.1
CVA risk	6.5	9.8
Total exposures with credit risk etc.	2,054.8	1,911.6
Exposures with market risk		
Debt instruments, specific risk	301.5	229.4
Debt instruments, interest-rate risk	146.0	165.4
Position risk for shares	26.8	15.0
Currency risk	7.4	11.6
Total exposures with market risk	481.8	421.4
Operational risk	297.6	292.8
Total capital requirement	2,834.3	2,625.8
Own funds for compliance with capital requirement	7,013.4	6,580.6

The capital requirement according to pillar I (8% of the risk-weighted exposures) amounted to DKK 2,834.3 mill. at the end of 2019 against DKK 2,625.8 mill. in the previous year. The capital requirement for credit risk increased by DKK 143.2 mill., which reflects growth in the Group's loan and guarantee portfolio. The capital requirement for market risk increased by DKK 60.5 mill., and this is mainly attributable to positions in debt instruments.

Solvency need

Model

An individual solvency need for both the Group and the Bank is set by Arbejdernes Landsbank.

The 8+ model has been utilised, and this is based on an assumption that the minimum capital requirement of 8% of the risk-weighted items (Pillar I requirement) covers normal risks. In addition, Tier 2 capital needs for risk areas are calculated, if they are deemed not to be covered by the 8% requirement. The total capital need is obtained by adding together the capital need according the 8% model and the Tier 2 capital needs.

The model is based on the "Guidelines on adequate capital and solvency need for credit institutions" from the Danish FSA.

The solvency need is calculated as the total capital need as a percentage of the risk-weighted exposures calculated according to the provisions of the CRR. In accordance with the CRR, the Bank calculates the risk-weighted exposures for both the Group and the Bank. Group risk-weighted exposures are used in the calculation of the solvency need.

Adequate capital and solvency need

The Bank and Group solvency need amounted to 10.0% against 9.7% at the end of 2018. The increase is primarily attributable to exposures with market risk. Adequate own funds amounted to DKK 3,544.4 mill. Calculation of adequate own funds and solvency need can be broken down into the following categories:

Table 5 Solvency need

	2019	2019	2018	2018
	DKK mill.	0/0	DKK mill.	0/0
Capital to cover credit risk	2,285.9	6.5	2,099.2	6.4
Capital to cover market risk	936.3	2.6	774.2	2.4
Capital to cover operational risk	297.6	0.8	292.8	0.9
Capital to cover other risks	24.4	0.1	33.6	0.1
Adequate own funds/ solvency need	3,544.3	10.0	3,199.8	9.7

Capital to cover credit risk

Capital to cover credit risk is calculated as 8% of the risk exposures relating to credit risk plus Tier 2 capital to cover the following specific risks:

- Concentration risk on large exposures
- Large exposures with financial problems
- Concentration risk on sectors
- Shares etc. outside the trading portfolio
- Other credit risks

Capital to cover market risk

Capital to cover market risk is calculated as 8% of the risk exposures relating to market risk plus Tier 2 capital to cover the following specific risks:

- Credit spread
- Interest-rate risk outside the trading portfolio
- Other market risks

Capital to cover operational risk

Capital to cover operational risk is equivalent to the solvency requirement according to the Basic Indicator Approach set out in Articles 315-316 of the CRR. The Group makes its own calculations of operational risk based, for example, on historical losses, and risks associated with information and communication technology are also assessed. The calculations show a lower risk than the capital requirement.

Capital to cover other risks

Capital to cover other risks includes assessments of capital requirements for the level of earnings, lending growth, leverage, risk of falling prices on owner-occupied and investment properties, as well as other aspects, including statutory requirements.

Process

Assessment of the solvency need is an integrated part of the Bank's routine budget process, in which the Board of Directors annually approves the budget and the solvency need. In addition, quarterly adjustments and corrections are made, and these are also presented to the Board of Directors.

The Risk Department is responsible for completing the ICAAP, and this takes place in a coordinated process involving all relevant departments. Risk calculations, assessments and documentation are completed by entities with the expertise within the individual risk areas. The individual risk areas are responsible for establishing controls to ensure that the calculations are correct and documented. The Risk Department and the Finance Department monitor developments in the solvency need.

Combined capital buffer requirement

As a result of the implementation of CRD IV in the Danish Financial Business Act, the Group is obligated to comply with the combined capital buffer requirement. The capital buffer requirement can only be met through Common Equity Tier 1 capital. Non-compliance with the capital buffer requirement will result in restrictions on the Group's possibilities to pay dividends and make other distributions.

The capital preservation buffer, which has gradually been phased in at 0.625% a year in the period 2016-2019, has now been fully phased in at 2.5%.

The countercyclical capital buffer, which can be activated by the Minister for Industry, Business and Financial Affairs, may be in the range of 0.0% to 2.5% of the total risk exposure. The countercyclical capital buffer will be activated in individual countries in the EU/EEA area, if supervisory authorities in these countries assess that lending growth is causing higher macro-economic risks. The countercyclical capital buffer was 1.0% in Denmark at the end of 2019. On recommendation from the Systemic Risk Council, the Minister for Industry, Business and Financial Affairs has decided to increase the countercyclical capital buffer to a total of 1.5% as of 30 June 2020, and a total of 2.0% as of 30 December 2020.

The institution-specific countercyclical capital buffer is calculated on the basis of the geographical distribution of credit exposures in Arbejdernes Landsbank. For countries in which credit exposures exceed 2% of total credit exposures, capital must be reserved relative to the level at which the countercyclical capital buffer has been activated.

Table 6 Geographical distribution of credit exposures at the end of 2019

	General credit exposures	Exposures in the trading portfolio	Total	
	DKK mill.	DKK mill.	DKK mill.	%
Denmark	40,588.0	18,256.3	58,844.2	91.3
Germany	269.6	1,914.0	2,183.6	3.4
Other countries *)	337.4	3,070.0	3,407.5	5.3
Total	41,195.0	23,240.3	64,435.3	100.0

^{*) &}quot;Other countries" refers to all exposures which amount to less than 2% of total general credit exposures and exposures in the trading portfolio. These are ascribed to Denmark when calculating the institution-specific countercyclical capital buffer.

Apart from Denmark, Arbejdernes Landsbank only has credit exposures exceeding 2% in Germany. As mentioned above, Denmark has activated the countercyclical capital buffer at 1.0%, whereas Germany has not activated the buffer. The total institution-specific countercyclical capital buffer is determined on the basis of the capital requirements for credit exposures in countries in which the Bank has credit exposures exceeding 2%.

Table 7 Geographical distribution of own funds requirements at the end of 2019

	General credit exposures	Exposures in the trading portfolio	Total	
	DKK mill.	DKK mill.	DKK mill.	%
Denmark	1,966.8	188.2	2,155.0	92.7
Germany	20.9	21.3	42.2	1.8
Other countries *)	21.9	106.4	128.4	5.5
Total	2,009.7	315.9	2,325.6	100.0

^{*) &}quot;Other countries" refers to all exposures which amount to less than 2% of total general credit exposures and exposures in the trading portfolio. These are ascribed to Denmark when calculating the institution-specific countercyclical capital buffer.

The capital requirement for credit exposures in Germany constitutes 1.8% of the total own funds requirement for credit exposures for which the countercyclical capital buffer is 0.0%. Other credit exposures thus amount to 98.2%, for which the countercyclical capital buffer in Denmark of 1.0% is used. The institution-specific countercyclical capital buffer can thus be calculated at 0.98% of risk-weighted exposures of DKK 35,428.7 mill., corresponding to DKK 347.9 mill.

Table 8 Combined capital buffer requirement

	2019	2018
Total risk exposure (DKK mill.)	35,428.7	32,822.4
Capital preservation buffer rate (%)	2.500	1.875
Institution-specific countercyclical buffer rate (%)	0.982	0.000
Capital preservation buffer rate (DKK mill.)	885.7	615.4
Institution-specific countercyclical capital buffer rate (DKK mill.)	347.9	0.0
Combined capital buffer requirement	1,233.6	615.4

In 2019, the combined capital buffer requirement increased by DKK 618.2 mill. to DKK 1,233.6 mill. This increase is attributable to activation of the countercyclical capital buffer at 1.0% in Denmark and the last stage of phasing in the capital preservation buffer at 0.625%. As mentioned above, there will be a further increase in the combined capital buffer requirement in 2020 due to further activation of the countercyclical capital buffer in Denmark by a total of 1.0 percentage point during 2020.

Excess cover in relation to the total capital requirement

At the end of 2019, the Group's capital ratio amounted to 19.8%, which corresponds to an excess cover of 6.3 percentage points relative to the total capital requirement of 13.5%, comprising the solvency requirement of 8.0%, the supplementary solvency need of 2.0% and the combined capital buffer requirement of 3.5%.

The solvency requirement of 8% must be covered by at least 4.5% Common Equity Tier 1 capital. Additional Tier 1 capital may account for up to 3.5%, and Tier 2 capital may account for up to 2.0%. Corresponding relative quality requirements for capital apply to the supplementary solvency need. The combined capital buffer requirement can only be covered by Common Equity Tier 1 capital.

Table 9 Capital composition in relation to capital requirement at the end of 2019

	Capital require- ment %	Capital require- ment DKK mill.	Capital DKK mill.	Surplus capital DKK mill.
Common Equity Tier 1 capital	9.1	3,227.2	5,722.9	2,495.6
Tier 1 capital	11.0	3,891.8	6,120.7	2,228.9
Own funds	13.5	4,777.9	7,013.4	2,235.5

The table shows that the Group has total capital buffers of between DKK 2,228.9 mill. and DKK 2,495.6 mill. in relation to the different capital requirements, including that the highest buffer is on Common Equity Tier 1 capital.

MREL requirement

According to the Danish Financial Business Act, the Danish FSA and Finansiel Stabilitet are responsible for preparing resolution plans for banks in distress. These plans state that a minimum requirement for own funds and eligible liabilities (MREL) must be determined for the individual bank. The MREL will ensure that a bank in distress has sufficient eligible liabilities to cover losses in the bank and to recapitalise the bank so that critical functions can be continued without using public funds.

The MREL requirement is composed of the individual solvency need, the combined capital buffer requirement and a MREL supplement, as notified to the individual institution. The MREL supplement requirement for Arbejdernes Landsbank was most recently set at 7.9% by the Danish FSA in December 2019, calculated in relation to risk-weighted exposures to be phased in over a 5-year period: 0.6% in 2019, 1.9% in 2020, 3.1% in 2021, 4.4% in 2022 and 7.9% in 2023. On the basis of the solvency need for 2019 and a countercyclical capital buffer rate of 2.5%, the total requirement for Arbejdernes Landsbank in 2023 will thus amount to 22.4% of the risk-weighted exposures.

The MREL requirement can be met by the capital items included in own funds and non-preferred debt with a maturity of more than 1 year.

Future capital adequacy rules

In December 2017, the Basel Committee published its final recommendations on amended regulations for calculation of capital requirements. These are known as Basel IV and will be implemented in the EU as CRR II/CRR III and CRD V/ CRD VI. The regulatory framework is a further development of the current CRR/CRD IV regulations. The Arbejdernes Landsbank Group uses the standard method to calculate risks and has noted that substantial changes to market risk and credit risk have been recommended under the standard method, including stricter capital requirements for unutilised credit facilities and exposures secured by mortgages in real property. The Group's projections and impact analyses of the effect of implementing Basel IV indicate an increase in risk-weighted exposures of 10-20%.

Leverage ratio

The leverage ratio is calculated as Tier 1 capital in relation to the total exposure. Based on its business model, the Arbejdernes Landsbank Group has set a goal of a leverage ratio >7%.

Leverage risk is defined in the CRR, and the BIS (Bank of International Settlements) has set a minimum requirement of 3%. At the end of 2019, the Arbejdernes Landsbank Group had a leverage ratio of 9.0% and thus meets its leverage target by a solid margin.

Table 10 Leverage at the end of 2019

	DKK mill.
Leverage-weighted exposures	
Total assets	59,024.0
Adjustments for derivatives	127.0
Adjustments for repo/reverse transactions	0.4
Adjustments for exposures not recognised in the balance sheet	9,187.0
Other adjustments	-672.9
Total leverage-weighted exposures	67,665.5

Adjustments for exposures not recognised in the balance sheet	9,187.0
Other adjustments	-672.9
Total leverage-weighted exposures	67,665.5
Exposures recognised in the balance sheet, excl. derivatives and repo/reverse transactions	
Assets excl. derivatives and repo/reverse transactions	58,750.6
Assets deducted in Tier 1 capital	-672.5
Total exposures recognised in the balance sheet, excl. derivatives and repo/reverse transactions	58,078.1
Derivative exposures	
Positive market value	52.0
Potential risk	127.0
Total derivative exposures	179.0
Repo/reverse transactions	
Gross exposures	220.9
Counterparty risk	0.4
Total repo/reverse transactions	221.4
Exposures not recognised in the balance sheet	
Gross exposures	14,925.9
Adjustments	-5,738.8
Total exposures not recognised in the balance sheet	9,187.0
Capital and leverage-weighted exposures	
Tier 1 capital	6,120.7
Leverage-weighted exposures	67,665.5
Leverage ratio (%)	9.0

DKK mill.

Total exposures recognised in the balance sheet (excl. derivatives, repo/reverse transactions and non-recognised exposures)

Exposures outside the trading portfolio

Exposures outside the trading portiono	
Exposures treated as exposures to central governments	3,675.0
Institutions	1,050.3
Exposures secured by collateral in the form of mortgages on real property	2,546.2
Retail exposures	16,086.9
Companies	4,187.9
Exposures in default	447.0
Other exposures (e.g. share exposures, securitisation and other assets which are not debt obligations)	3,282.0
Total exposures outside the trading portfolio	31,275.4
Exposures in the trading portfolio	27,474.9
Total exposures recognised in the balance sheet	58,750.2

Overview of capital, risk exposures and ratios and key figures

Table 11 Capital, risk exposures and ratios and key figures

	2019 DKK mill.	2018 DKK mill.
Common Equity Tier 1 capital		_
Share capital	300.0	300.0
Revaluation reserves	385.3	454.0
Retained earnings from previous years	5,248.7	5,068.5
Transferred from profit for the year less proposed dividend	430.2	141.8
Common Equity Tier 1 capital before statutory adjustments	6,364.2	5,964.3
Statutory adjustments - Common Equity Tier 1 capital		
Intangible assets	-19.3	-18.7
Deductions for prudent valuation	-22.5	-20.7
Capital instruments in financial entities (Common Equity Tier 1 capital) <10%	-155.9	0.0
Capital instruments in financial entities (Common Equity Tier 1 capital) >10%	-443.6	-160.6
Total statutory adjustments of Common Equity Tier 1 capital	-641.3	-200.0
Total Common Equity Tier 1 capital	5,722.9	5,764.3
Additional Tier 1 capital		
Additional Tier 1 capital issued	429.0	829.0
Statutory adjustments of additional Tier 1 capital		
Capital instruments in financial entities (Additional Tier 1 capital) <10%	-31.2	0.0
Capital instruments in financial entities (Tier 2 capital) >10%	0.0	-12.6
Total statutory adjustments of Additional Tier 1 capital	-31.2	-12.6
Total Additional Tier 1 capital	397.8	816.4
Tier 1 capital	6,120.7	6,580.6
Tier 2 capital		
Tier 2 capital issued	900.0	0.0
Capital instruments in financial entities (Tier 2 capital) <10%	-7.3	0.0
Total Tier 2 capital	892.7	0.0
Own funds	7,013.4	6,580.6

Overview of capital, risk exposures and ratios and key figures

Table 11, continued Capital, risk exposures and ratios and key figures

	2019 DKK mill.	2018 DKK mill.
Amounts under the thresholds for deduction		
Capital instruments in financial entities <10%	826.6	556.8
Capital instruments in financial entities >10%	616.6	592.5
Deferred tax assets	0.0	23.6
Risk-weighted exposures		
Exposures with credit risk	25,685.6	23,895.0
Exposures with market risk	6,022.8	5,267.4
Exposures with operational risk	3,720.4	3,660.0
Total risk-weighted exposures	35,428.7	32,822.4
Ratios and key figures		
Common Equity Tier 1 capital ratio (%)	16.2	17.6
Tier 1 capital ratio (%)	17.3	20.0
Capital ratio (%)	19.8	20.0
Requirements for institution-specific countercyclical capital buffer (%)	1.0	0.0
Common Equity Tier 1 capital available for the combined capital buffer requirement (%)	10.5	12.1
Leverage ratio (%)	9.0	10.5

Credit risk

Credit risk is the risk that a counterparty is wholly or partly unable to make payments, or fails to make payments. Arbejdernes Landsbank's credit policy is to conduct business transactions with customers with the ability and willingness to repay their loans.

Credit risk is the largest risk item in the risk statement and amounted to 64.5% of the solvency need at the end of 2019 (65.6% at the end of 2018). Thus, Arbejdernes Landsbank has allocated most funds to this item in order to meet unforeseen losses.

Credit policy

The overall credit risk is managed in accordance with policies and frameworks adopted and stipulated by the Board of Directors. Authorisation guidelines are established by the Board of Directors and passed on to the Executive Management and then further on in the organisation.

A central element in Arbejdernes Landsbank's business model is to advise on, and grant loans, credits and other financial products to private individuals, associations and businesses, including financing solutions for car loans, leasing and factoring through the Bank's subsidiary AL Finans A/S.

The primary target group of the Bank is private customers, associations, as well as small and medium-sized Danish business customers where full-scale customer relationships are formed. Full-scale customer relationships provide a better insight into the overall financial situation of the customer, and this insight forms the basis for providing the best advisory services possible, and makes it easier to assess the risk of the individual exposure. Furthermore, the Bank aims at ensuring that the Bank's group of owners has the opportunity to conduct various forms of banking. The target group of the Bank's subsidiary, AL Finans A/S, is also private customers as well as small and medium-sized Danish business customers.

Generally, Arbejdernes Landsbank does not participate in geared investment transactions, nor does it wish to finance projects of a speculative nature. When providing credit, the assessment is based on an ethical profile and a desire to diversify risk over sectors, as well as the size of the exposure. This is important for the establishment of a sustainable foundation for Arbejdernes Landsbank's further development.

Credit organisation

Arbejdernes Landsbank has 70 branches and six independent business centres as well as the Bank's subsidiary, AL Finans

The authority to grant loans is structured such that the branches, business centres and AL Finans A/S may authorise loans in the majority of cases, but in larger and more complex cases, as well as cases deviating from the general rule for credit risk profile, the branches, business centres or AL Finans A/S make a recommendation for authorisation to the Bank's Credit Department, Credit Committee or the Board of Directors.

Arbejdernes Landsbank has a structural separation between customer functions and the control and monitoring function.

The Credit Department is responsible for day-to-day credit management, controlling, monitoring and reporting to the branch network.

Rating

For several years, the Bank has been using its own internally developed rating models for private as well as business customers to support assessment of credit risk.

The rating models are based on a combination of payment behaviour as well as objective information about the customer, including financial statements for business customers and financial information about private customers. Rating categories are from 1-11, where rating 1 is the best and rating 11 is the poorest.

- Rating categories 1-5: Customers with exposures of good/ normal credit quality
- Rating categories 6-8: Customers starting to show weakness/certain signs of weakness
- Rating category 9: Customers with significant signs of weakness but without objective evidence of impairment (OEI)
- Rating categories 10-11: Customers with OEI, with and without individual impairment

Regardless of the customer's rating, the individual credit decision will always be based on a total assessment of the customer.

The Bank's rating of customers is a central tool in ongoing monitoring and credit management and monitoring of the portfolio and in the Bank's model for impairments. Ranking of exposures into stages is based on Bankernes EDB Central's

(BEC) PD values, supplemented with the Bank's internal rating and various other criteria for credit weakness.

Rating distribution and rating development are monitored on an ongoing basis at portfolio as well as individual customer level.

Internally developed rating models are not used in the Bank's subsidiary AL Finans A/S. In AL Finans A/S, customers are generally dealt with on the basis of individual assessments.

Credit risk management and monitoring

Arbejdernes Landsbank has ongoing focus on improving processes and tools that can contribute to more effective management and monitoring of credit risk.

With regard to the Bank, the branch network is responsible for collecting, registering and documenting the basis for authorising loans and for ongoing follow-up on customer relationships. This includes updating the credit basis and registrations used by the business, in the Bank's various follow-up tools, and in the Bank's rating model.

The branch management is responsible for ensuring that the employees have the required expertise, insight and detailed knowledge about the Bank's credit policy and their authorisations. The branch management is also responsible for ensuring that authorisation of credit that goes beyond the authority of the branch is recommended for authorisation by the Bank's Credit Department.

The Credit Department is responsible for ensuring that the branches comply with the credit strategy as well as the credit policy. Furthermore, the Credit Department carries out branch contact, including credit advisory services and authorisation/recommendations on cases from branches and cases of a more complex nature that exceed the branch management's authority to grant loans.

The Credit Department carries out ongoing inspection of branches, including credit reviews of branches where samples of new loan authorisations are reviewed, focusing on the basis for authorising the loans and on data quality. In addition, the quality of the branch's management of weak customers and selected management controls are assessed. There is a rotation system which ensures that all branches are reviewed every three to five years. Where assessed necessary, the branch will then be required to prepare action plans for follow-up by the Credit Department.

There is also an annual asset review of Arbejdernes Landsbank's exposures on the basis of a materiality and

risk-based approach. This review also covers the Bank's subsidiary AL Finans A/S. The Credit Department assesses current and future risks on selected exposures, checks compliance with the credit policy and with the authority to grant loans, and ensures satisfactory credit management and fair risk classification and impairment. The conclusions are reported to the Board of Directors.

Overdrafts are processed daily at the branches. The Credit Department monitors the processing of overdrafts on an ongoing basis.

Weak customers are dealt with on an ongoing basis, and each quarter, customers classified as stage 3 customers and stage 2 weak customers are examined individually, based on selected materiality criteria, in order to prepare action plans, and to assess whether the customer is credit-impaired and whether there is a need for impairment charges. The selected materiality criteria ensure that weak customers exceeding a certain threshold are reviewed at least once a year. Impairment charges concerning the part of the portfolio that is not credit-impaired, are calculated on the basis of a model calculation. The Bank's subsidiary, AL Finans A/S, has a procedure for reviewing loans with signs of weakness that entails individual impairments. For other loans in AL Finans, the impairment calculation is based on a model calculation.

Arbejdernes Landsbank validates the calculation of expected losses. The purpose of the validation is to ensure that the allowance account is sufficient to cover the risk of losses on Arbejdernes Landsbank's loan and guarantee portfolio, and possibly to make additional impairment charges representing management estimates for areas in which the model does not adequately reflect the default risk. The validation includes both a quantitative and a qualitative validation.

All large lending exposures are regularly reassessed, and, at least once a year, on the basis of the customer's financial statements etc. If developments in objective indicators are assessed to warrant individual impairments, impairment charges are made according to regulations laid down for this purpose.

In practice, major lending exposures are reassessed more frequently, for example, in connection with the ongoing customer contact or the quarterly statement of the individual solvency need, when all the lending exposures exceeding 1% of own funds are assessed. For weak exposures exceeding 2% of own funds, a further assessment is made to determine whether there are increased risks that call for an addition to the solvency need.

Credit risk is reported to the Executive Management and the Board of Directors. The report includes more detailed comments on developments in risk ratios and key figures, sectors and customer segments, and on achievement of and compliance with credit policy goals and requirements stipulated in the credit policy.

Moreover, various management reports are prepared to provide additional monitoring of credit quality as well as relevant analyses to support credit monitoring.

The Risk Department (2nd line) monitors that credit management as well as internal controls are adequate. The Risk Department is also responsible for credit risk reports to the Bank's Executive Management and Board of Directors.

Risk hedging and risk reduction

Arbejdernes Landsbank uses all the options available to mitigate risk, and these generally involve securing collateral in the assets financed.

Arbejdernes Landsbank applies prudent collateral values on all significant asset types. This implies that, for reasons of prudence, some assets are calculated at a reduced value, and therefore the real collateral value is assessed to be higher than the value calculated. To ensure independence and necessary competences, the valuation process of properties is outsourced to Totalkredit. Focus is on ensuring that assessments of mortgaged assets are updated and documented. The most common collateral is in the form of mortgages on real property, cooperative housing and cars.

For individually assessed exposures, collateral is calculated in impairment calculations at estimated fair value according to rules from the Danish FSA, while recognition of collateral values for model impairments is more prudent.

See table 15 on page 22 for total collateral at Arbejdernes Landsbank.

Credit risk on Group customer loans

Arbejdernes Landsbank's loan portfolio is described in the sections below, whereas impairments and provisions are described in more detail in "Impairments and provisions on loans and guarantees", see page 24.

Loans and guarantees

Total exposure at Arbejdernes Landsbank, expressed as gross loans and guarantees, as presented in the 2019 Financial Statements, was DKK 31.2 bn., see table 12.

Historically, the private portfolio of Arbejdernes Landsbank has been relatively large compared with its business portfolio. The private segment percentage of total gross loans and guarantees amounted to 77.2%, see table 12.

The business segment percentage of total gross loans and guarantees at the end of 2019 amounted to 22.8%, see table 12. Apart from a few large corporate exposures, the business segment in Arbejdernes Landsbank is characterised by a large number of small and medium-sized, primarily ownermanaged, enterprises.

As a result of the basic philosophy and historical foundation at Arbejdernes Landsbank, the Bank has a certain exposure to associations, including trade unions and social housing organisations. These form part of the business segment.

Table 12 Group gross and net loans and guarantees broken down by stages at the end of 2019

				Credit-impaired on initial	
	Stage 1	Stage 2	Stage 3	recognition	Total
	DKK mill.	DKK mill.	DKK mill.	DKK mill.	DKK mill.
Private					
Loans before impairments	13,620.2	2,915.1	806.8	43.0	17,385.1
Guarantees before provisions	5,940.2	615.6	99.0	0.0	6,654.8
Total loans and guarantees before impairments etc.	19,560.4	3,530.7	905.8	43.0	24,039.9
Total impairments etc.	74.7	91.6	368.8	16.6	551.6
Total loans and guarantees after impairments etc.	19,485.8	3,439.1	537.0	26.4	23,488.3
Business					
Loans before impairments	3,849.0	2,067.2	409.1	4.7	6,330.0
Guarantees before provisions	690.8	64.6	26.9	0.0	782.4
Total loans and guarantees before impairments etc.	4,539.8	2,131.8	436.0	4.7	7,112.4
Total impairments etc.	22.4	44.2	208.4	2.6	277.5
Total loans and guarantees after impairments etc.	4,517.4	2,087.7	227.6	2.1	6,834.8
Total					
Loans before impairments	17,469.2	4,982.3	1,215.9	47.7	23,715.1
Guarantees before provisions	6,631.0	680.2	126.0	0.0	7,437.2
Total loans and guarantees before impairments etc.	24,100.2	5,662.5	1,341.9	47.7	31,152.3
Total impairments etc.	97.1	135.8	577.2	19.2	829.2
Total loans and guarantees after impairments etc.	24,003.2	5,526.7	764.7	28.5	30,323.1

Note: The statement excludes receivables from credit institutions.

The private and business segments are primarily ranked as stage 1 and stage 2, accounting for 96.1% and 93.8%, respectively, of segment loans and guarantees before impairments etc., see table 12.

Loans are geographically distributed across all the regions of Denmark, though predominantly in the Capital Region of Denmark, followed by the Central Denmark Region and the Region of Southern Denmark. The Capital Region of Denmark accounts for 53.9% of total gross loans and guarantees at Arbejdernes Landsbank, see table 13.

If the private segment is considered separately, the distribution is the same, see table 13. Among other things, this is due to the relatively large share of housing loans secured against owner-occupied properties and cooperative housing, where cooperative housing in particular is typically concentrated in major cities.

The business segment is concentrated in the Capital Region of Denmark, which accounts for 64.6% of total gross loans and guarantees in the business portfolio. The remaining percentage of the business portfolio has a sound diversification over the other regions of Denmark, see table 13.

Table 13 Group gross loans and guarantees broken down by regions at the end of 2019

	Private	Business	Total
	DKK mill.	DKK mill.	DKK mill.
Capital Region of Denmark	12,210.8	4,592.8	16,803.6
Region Zealand	2,614.4	391.2	3,005.6
Region of Southern Denmark	3,860.6	773.0	4,633.5
North Denmark Region	1,262.4	284.2	1,546.6
Central Denmark Region	4,091.8	1,071.1	5,163.0
Total	24,039.9	7,112.4	31,152.3

Note: The statement excludes receivables from credit institutions.

Of Arbejdernes Landsbank's total gross loans and guarantees, 94.5% are in low-risk rating categories (rating 1-5) or mediumrisk rating categories (rating 6-8), see table 14. Rating is calculated at individual customer level and does not take into account that Group members with higher credit quality can support customers with lower credit quality.

When considered individually, both the private segment and the business segment have a sound risk diversification, in which 95.0% and 92.5%, respectively, of gross loans and guarantees are in rating categories with low or medium risk, see table 14.

Table 14 Group gross loans and guarantees broken down by ratings at the end of 2019

	Private DKK mill.	Business DKK mill.	Total DKK mill.
Rating 1	5.0	9.5	14.4
Rating 2	297.7	490.6	788.3
Rating 3	1,388.8	565.0	1,953.8
Rating 4	11,936.5	3,154.2	15,090.7
Rating 5	4,523.1	648.7	5,171.8
Rating 6	1,738.1	546.7	2,284.9
Rating 7	2,045.2	1,056.8	3,102.0
Rating 8	915.4	105.6	1,021.0
Rating 9	368.8	101.4	470.2
Rating 10	158.3	101.5	259.7
Rating 11	663.0	332.5	995.6
Total	24,039.9	7,112.4	31,152.3

Note: The statement excludes receivables from credit institutions.

Collateral and security

The most important collateral received by Arbejdernes Landsbank is mortgages in properties, which account for 64.8% of total collateral. This high percentage is attributable to the private segment, where mortgages in property alone account for 78.4%, see table 15.

The relatively high percentage of mortgages in cars for the private and business segment is due to the Bank's subsidiary, AL Finans A/S.

Table 15 Group collateral broken down by type of collateral at the end of 2019

	Private	Business	Total
	DKK mill.	DKK mill.	DKK mill.
Properties	9,275.1	694.4	9,969.5
Securities, bonds, cash deposits, etc.	366.8	289.9	656.7
Cars	2,165.1	1,152.3	3,317.4
Warranties and guarantees	1.5	3.7	5.3
Other collateral	23.3	1,405.8	1,429.1
Total	11,831.9	3,546.1	15,378.0

Note: Collateral is calculated at the mortgage value in accordance with the Group's procedures, and excludes the value of surplus collateral.

The total unsecured exposure for Arbejdernes Landsbank amounts to 49.3%, see table 16.

With the prudent collateral values applied by Arbejdernes Landsbank, the actual unsecured exposure is lower than 49%.

For the Bank's subsidiary, AL Finans A/S, by far the majority of all loans have collateral in the form of the mortgaged asset.

Table 16 Group net loans and guarantees, collateral and unsecured exposures at the end of 2019

	Private DKK mill.	Business DKK mill.	Total DKK mill.
Loans and guarantees after impairments etc.	23,488.3	6,834.8	30,323.1
Collateral	11,831.9	3,546.1	15,378.0
Unsecured exposures (%)	49.6	48.1	49.3
Percentage of total loans (%)	77.5	22.5	100.0

Note: Impairments include impairment charges and provisions at all stages. The figures exclude receivables from credit institutions.

Arrears and loans in arrears

Arrears at Arbejdernes Landsbank amount to DKK 42.5 mill. and primarily have a duration of less than 30 days. Of Arbejdernes Landsbank's total arrears, arrears for the private segment account for 57.8% and arrears for the business segment account for 42.2%, see table 17.

Arrears broken down by age of arrears at the end of 2019

	Private DKK mill.	Business DKK mill.	Total DKK mill.
2 - 30 days	17.0	4.9	21.8
31 - 60 days	2.0	7.1	9.1
61 - 90 days	2.1	1.9	4.0
91+ days	3.5	4.1	7.6
Total	24.6	18.0	42.5
Percentage of total arrears (%)	57.8	42.2	100.0

Note: The figures are excluding credit institutions.

Loans in arrears totalled 1.6% of Arbejdernes Landsbank's total net loans and guarantees at the end of 2019. Of this, loans less than 30 days in arrears accounted for 1.3%, see table 18.

Arbejdernes Landsbank has "early warning" procedures to reduce the number of customers with long-term arrears.

Generally, targeted work is carried out in collaboration with the customer to reduce the level by finding lasting solutions to any financial challenges.

Table 18 Loans in arrears broken down by age of arrears at the end of 2019

	Private	Business	Total
	DKK mill.	DKK mill.	DKK mill.
2 - 30 days	296.1	105.3	401.4
31 - 60 days	13.1	10.5	23.6
61 - 90 days	7.3	6.2	13.5
91+ days	25.2	11.9	37.1
Total	341.7	133.9	475.6

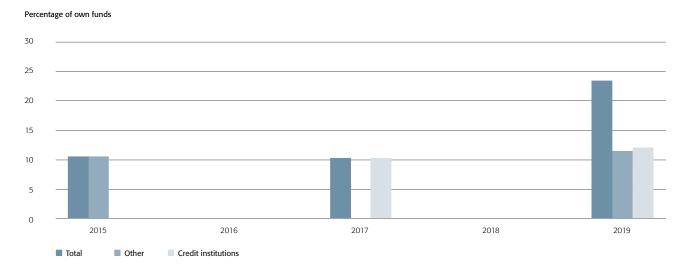
Note: The figures are excluding credit institutions.

Largest credit exposure risks

Arbejdernes Landsbank wants to avoid dependence on single exposures and seeks to maintain a low percentage of large exposures.

The sum of consolidated exposures after deductions which are greater than or equal to 10% of own funds at group level is calculated at 23.6% of own funds at the end of 2019, including exposures to credit institutions.

Figure 2 Development in the "Sum of large exposures"



Note: The figures are calculated on the basis of consolidated exposures after deductions greater than or equal to 10% of own funds.

Credit risk on credit institutions

Credit risk on credit institutions is the risk of suffering a loss as a consequence of credit institutions defaulting on their obligations. The risk is managed in accordance with policies and frameworks adopted by the Board of Directors.

Arbejdernes Landsbank follows developments in the creditworthiness of its counterparties, and at least once annually, or in connection with establishing new lines, an analysis is carried out of the credit institutions' creditworthiness. As a point of departure, credit is only granted to credit institutions having a natural cooperation potential with Arbejdernes Landsbank within other business areas.

Impairments and provisions on loans and guarantees

Arbejdernes Landsbank's statement of impaired exposures is pursuant to sections 51-52 of the Danish Executive Order on Financial Reports for Credit Institutions and Investment Firms, etc. Arbejdernes Landsbank's model for impairments for expected credit losses is described in the accounting policies section in the annual report.

Impairments, provisions and losses show net revenue recognition of DKK 48.3 mill. in 2019, see table 19, against DKK 58.5 mill. in 20182.

The calculations in tables 19 and 20 include credit institutions and unutilised credit lines and commitments.

After this, accumulated impairments and provisions at Arbejdernes Landsbank amounted to DKK 890.2 mill. at the end of 2019.

The Group's NPL ratio amounted to DKK 4.6% at the end of 2019 and indicates the proportion of non-performing loans relative to total lending, including receivables from central banks and credit institutions.

² Net revenue recognition does not include reversed reserves for losses on loans that were credit-impaired on initial recognition.

Table 19 Breakdown by sector for credit-impaired exposures at the end of 2019

	Credit exposures before impairments DKK mill.	Credit-impaired/ defaulted exposures DKK mill.	Impairment charge/provision DKK mill.	Impairment charge/ provision and loss recognised in the income statement DKK mill.
Public authorities	132.9	0.5	1.6	0.5
Business				
Agriculture, hunting, forestry and fisheries	56.9	18.8	13.9	-13.5
Industry and extraction of raw materials	958.0	78.9	29.9	-5.5
Energy supply	11.1	0.0	0.1	-0.1
Building and construction	842.3	51.1	14.8	-13.7
Trade	2,659.6	128.2	41.6	4.9
Transport, hotels and restaurants	509.2	123.0	23.3	-6.7
Information and communication	96.9	5.1	3.7	1.2
Financing and insurance	5,280.7	80.9	69.1	-12.5
Real property	1,329.0	88.7	55.9	-2.8
Other business	3,724.9	75.9	68.6	3.7
Total business	15,468.6	650.7	320.9	-45.0
Private	26,970.1	994.5	567.7	-3.8
Total	42,571.6	1,645.6	890.2	-48.3

Table 20 Changes in the allowance account etc. at the end of 2019

	Impairments on credit institutions	Impairments on loans	Provisions on guarantees	Provisions on other items with credit risk	Total
	DKK mill.	DKK mill.	DKK mill.	DKK mill.	DKK mill.
Accumulated impairment charges/provisions brought forward	9.0	1,299.9	22.8	48.4	1,380.0
Impairments/provisions during the year (gross)	1.3	321.1	11.6	39.7	373.7
Reversal of impairment charges (gross)	-0.7	-386.2	-13.9	-36.6	-437.3
Other changes	0.0	13.8	0.0	0.0	13.8
Actual loss (written off) previously subject to individual impairment charges/provisions	0.0	-439.9	0.0	0.0	-439.9
Accumulated impairment charges/ provisions carried forward	9.6	808.7	20.5	51.4	890.2
Actual loss (written off) not previously subject to individual impairment charges/provisions	0.0	-30.6	0.0	0.0	-30.6
Recognised in claims previously written off	0.0	15.2	0.0	0.0	15.2

Note: See note 10 of the annual report for further details.

Counterparty risk

Counterparty risk is the risk of suffering a loss as a consequence of financial counterparties or customers defaulting on their obligations in connection with trade in derivative financial instruments. Counterparty risk is managed in accordance with policies and frameworks adopted by the Board of Directors.

Management of counterparty risk is based on calculations of the net value of transactions in which the market value is positive for Arbejdernes Landsbank, with the addition of a risk premium. Furthermore, the repayment risk is calculated as a consequence of settlement of financial instruments. The risk is monitored daily, as is compliance with lines granted.

Arbejdernes Landsbank endeavours to reduce counterparty risk by entering into framework agreements and by demanding a cash collateral in derivative transactions wherever possible in the form of margin settlement.

Table 21 Derivative financial instruments at the end of 2019

	Carrying amount before offsetting	Financial instruments set off	Carrying amount after offsetting	Offsetting possibility according to master netting agreement	Collateral	Net value
	DKK mill.	DKK mill.	DKK mill.	DKK mill.	DKK mill.	DKK mill.
Offsetting possibilities *						
2019						
Derivative financial instruments with positive market value	53.6	0.0	53.6	4.2	0.5	48.9
Derivative financial instruments with negative market value	399.7	0.0	399.7	4.2	356.9	38.7
2018						
Derivative financial instruments with positive market value	50.9	0.0	50.9	14.3	0.0	36.6
Derivative financial instruments with negative market value	327.1	0.0	327.1	14.3	309.1	3.7

^{*)} The Bank has master netting agreements with a number of financial counterparties, and this entitles the Bank to further offsetting in relation to a counterparty in default, but does not meet the conditions for offsetting in the balance sheet.

ECAI

Arbejdernes Landsbank has appointed Standard & Poor's Ratings Services as its credit rating agency (ECAI). Arbejdernes Landsbank uses external ratings from Bankernes EDB Central (BEC), which receives external credit ratings from Standard & Poor's Ratings Services.

The data centre converts the credit rating categories of Standard & Poor's Ratings Services to credit quality steps using the conversion table from the Danish FSA. The individual credit quality steps are linked to a weight by which the exposures in the individual credit quality steps are to be weighted when calculating risk-weighted exposures according to the standard method for credit risk pursuant to Articles 111-134 of the CRR. External ratings are used for the exposure classes "Institutions" and "Companies".

Table 22 Exposure classes for which credit ratings from Standard & Poor's Ratings Services are used

	2019	2018
	DKK mill.	DKK mill.
Institutions:		
Exposure value prior to risk weighting	550.6	254.2
Exposure value after weighting with credit quality steps	259.5	127.0
Companies:		
Exposure value prior to risk weighting	84.5	0.0
Exposure value after weighting with credit quality steps	79.5	0.0

Market risk

Arbejdernes Landsbank regularly accepts various forms of market risk, primarily as interest-rate risk, share-price risk or currency risk, as well as credit risk for certain types of financial instruments. Market risks arise partly as a result of servicing customers' needs, and partly from Arbejdernes Landsbank's positions in financial instruments. The primary tool to hedge and manage market risks is derivative financial instruments.

Market risk covers positions, the market value of which depends on developments in the general levels of a number of market variables such as interest rates, share prices, and currency rates, as well the volatility related to these. Furthermore, with respect to bonds, market risk covers more specific risks linked to market assessments of credit risks on individual issuers of bonds. The calculations include market risks on both balance-sheet items and off-balancesheet items, and the calculations also include positions in the trading portfolio and transactions outside the trading portfolio.

Market risk is the second-largest risk item in the risk statement for Arbeidernes Landsbank and amounted to 26.4% of the solvency need at the end of 2019 (24.2% at the end of 2018).

Management of market risks

Market risks at Arbejdernes Landsbank are calculated by the Risk Department.

The overall market risk is managed in accordance with policies and frameworks adopted and stipulated by the Board of Directors. Measures are taken to ensure a well-defined allocation of responsibility for risk assumption at all levels by stipulating frameworks for both the Executive Management and the Deputy Bank Director responsible for Treasury & Finance. On the basis of this, frameworks are delegated to the individual areas under Treasury & Finance.

The individual risk types are monitored regularly in relation to the frameworks set. Daily follow-up on this is via reports to the Executive Management, and there are regular reports to the Board of Directors. The Risk Department monitors utilisation of the frameworks set and maintains procedures and controls.

Short-term investments are managed by the Bank's trading function within set limitations that are continuously monitored.

Strategic positions are assessed on the basis of both the returns and the risk, taking into account Arbejdernes Landsbank's overall risk appetite, as well as ongoing maintenance of a cash resource in the form of liquid assets.

In addition to daily calculations of the overall market risk, periodic stress tests of the portfolio are performed.

Interest-rate risk is the risk of losses as a result of interestrate fluctuations. The interest-rate risk associated with the trading portfolio primarily derives from the bond portfolio as well as derivative financial instruments. The interest-rate risk is calculated as the change in market value of an instrument in the event of a change in the interest rate of +1 percentage point for each time interval on the yield curve. Risks on convertible mortgage-credit bonds and bonds with an interest ceiling, etc. are based on information obtained from leading market participants on the option-adjusted interest-rate risk. Other types of interest-rate-related option risks are based on a delta valuation calculation. The calculations are made in individual currencies and for each time interval on the yield curve.

Arbejdernes Landsbank's exposure is primarily in DKK, EUR and USD, while the net interest-rate risk across currencies is relatively limited.

The calculation of interest-rate risk is supplemented by a number of stress scenarios aimed at measuring yield curve risk and convexity risk.

The calculation of interest-rate risk distinguishes between interest-rate risk inside and outside the trading portfolio. Table 23 shows Arbejdernes Landsbank's total interest-rate risk.

Table 23 Interest-rate risk

1 percentage-	1 percentage-
point increase	point increase

	DKK mill.	DKK mill.
Broken down by type of business		
Bonds etc.	-381.7	341.0
Derivative financial instruments	386.9	-399.8
Mortgage deeds	-60.9	64.3
Other items	-15.9	13.8
Total	-71.7	19.4

Broken down by currency		
DKK	-48.8	-6.8
EUR	-21.8	25.1
USD	1.5	-1.6
GBP	-0.7	0.7
CHF	-0.8	0.8
SEK	-0.6	0.6
NOK	-0.5	0.5
Other	0.0	0.0
Total	-71.7	19.4

Note: Interest-rate risk has been calculated for a change in interest rates of +/- 1 percentage point. A positive interest-rate risk expresses a gain in the event of an interest-rate increase, and a loss in the event of an interest-rate fall. Conversely, a negative interest-rate risk expresses a gain in the event of an interest fall and a loss in the event of an interest-rate increase.

Share-price risk is the risk of losses as a result of changes in share prices. The calculation of share-price risk distinguishes between share-price risk inside and outside the trading portfolio. The latter is described in the section "Shares etc. outside the trading portfolio".

Shares inside the trading portfolio are shares acquired for trading. The share-price risk inside the trading portfolio is calculated according to a risk target stating how much Arbejdernes Landsbank can expect to lose in the event of a general fall/increase in the stock markets of 10%. The risk target at the end of 2019 was DKK 16.1 mill.

Currency risk reflects the risk of losses on positions as a result of changes in currency exchange rates. Currency risk is calculated according to currency indicator 1 as well as currency indicator 2 (currency indicator 2 is including currency risk from investment associations), and is furthermore calculated as a weighted sum of net positions in the individual currencies, where weighting takes volatility into account.

Credit-spread risk associated with the bond portfolio is the risk of losses as a result of changes in credit spread, reflecting the market pricing of the bond-issuers' credit worthiness

as well as the seniority and liquidity of the bond. Creditspread risk is not only relevant for credit bonds, but also for mortgage-credit and government bonds.

Most of the bonds in the bond portfolio at Arbejdernes Landsbank are investment-grade (i.e. rating BBB- or higher) and the portfolio primarily consists of mortgage-credit bonds and government bonds.

A smaller part of the bond portfolio consists of corporate bonds and bonds issued by banks (financial bonds). At the end of 2019, these accounted for 5.8% and 11.2%, respectively, of the total bond portfolio and are primarily denominated in DKK and EUR.

Credit-spread risk is calculated daily. To ensure sound risk management, a framework has been set for government bonds, mortgage-credit bonds and corporate bonds as well as for financial bonds on the basis of the risk-weighted creditspread exposures. The risk weights are based on historically observed volatilities.

Table 24 Bond portfolio broken down by rating

	2019	2018
	0/0	%
Rating		
AAA	59.2	51.8
AA+, AA, AA-	14.7	28.1
A+, A, A-	7.5	5.2
BBB+	1.7	2.1
BBB	5.9	5.9
BBB-	2.0	2.6
Rating < BBB-	1.9	0.9
No rating	7.0	3.4
Total	100.0	100.0

Interest-rate risk outside the trading portfolio

Interest-rate risk outside the trading portfolio primarily arises from customers' fixed-interest loans and deposits (including the mortgage deed portfolio) or from floating-rate loan products with built-in option elements. At Arbejdernes Landsbank, derivative financial instruments are used to hedge interest-rate risk. Interest-rate risk outside the trading portfolio is calculated according to the same principles as for interest-rate risk inside the trading portfolio.

Arbejdernes Landsbank does not have fixed-interest deposits with indefinite maturity. Certain loans are offered at fixed interest with the possibility of early redemption.

Interest-rate risk is part of the Risk Department's daily risk calculations and it is managed within set limits. To some extent, and where the variation in interest-rate risk is modest, the risk is not calculated on a daily basis, but is included in the overall calculation at previously calculated risk levels.

Interest-rate risk outside the trading portfolio calculated by parallel shifts and terms structure shifts amounted to DKK 43.5 mill. at the end of 2019.

Shares etc. outside the trading portfolio

Shares etc. outside the trading portfolio are shares not acquired for trading. Along with other credit institutions, Arbejdernes Landsbank holds equity investments in a number of sector companies. These equity investments are part of the investment securities, and serve to support Arbejdernes Landsbank's business within mortgage credit, IT, money transmission services and investment associations.

Furthermore, Arbejdernes Landsbank has established a share portfolio outside the trading portfolio, including shares acquired for long-term investment, and shares deemed unlikely to be sold in the short term. In 2019, the Bank increased its ownership interest in Vestjysk Bank, and this has increased the holdings of shares etc. outside the trading portfolio. The principles for valuation of shares with no market price are described in note 41 to the annual report.

Table 25 Shares outside the trading portfolio

	2019	2018
	DKK mill.	DKK mill.
Fair value brought forward	1,346.9	1,826.2
Realised capital gain	183.6	30.7
Unrealised capital gain	3.8	101.2
Capital gain on shares reclassified as associated companies	104.3	0.0
Other disposals *)	-483.0	0.0
Net purchases **)	-259.5	-611.2
Fair value carried forward	896.1	1,346.9

^{*)} The Bank's ownership interest in Vestjysk Bank exceeded 20% in 2019, and the ownership interest was therefore classified under "Equity investments in associated companies"

^{**)} Including sale of shares in LR Realkredit A/S in 2019, and completed sale of ALKA Forsikring in 2018.

Table 26 Share exposures outside the trading portfolio at the end of 2019

	Listed DKK mill.	Unlisted DKK mill.	Total DKK mill.
Banks, credit institutions and insurance	113.3	8.9	122.2
Investment firm	0.0	345.0	345.0
Investment association	11.6	19.1	30.8
Industry	22.8	1.1	24.0
Trade and service	20.4	353.9	374.3
Total	168.1	728.1	896.1

Liquidity risk

Liquidity risk is the risk of losses resulting from Arbejdernes Landsbank having to pay more for the liquidity required to cover its payment obligations and to maintain normal liquidity reserves in a situation where Arbejdernes Landsbank itself, or the sector as a whole, is affected by extraordinary circumstances. Liquidity risk thus reflects a mismatch in the balance between maturity of assets and liabilities, where the loan portfolio generally has a longer duration than deposits and other financing activities.

Most of Arbejdernes Landsbank's liquidity risk is in DKK, while the rest of the risk is concentrated in major currencies, i.e. EUR and USD.

The liquidity policy sets the overall framework for liquidity transactions and the financing structure. The liquidity policy supports liquidity management and ensures that Arbejdernes Landsbank is able to meet its payment obligations and comply with current legislation at any time.

Generally, Arbejdernes Landsbank maintains a very prudent liquidity policy in order to ensure that any requirements or needs for liquidity facing Arbejdernes Landsbank can be met at any time. Another aim of the liquidity policy is to ensure compliance with statutory requirements and to provide a basis for the future development of Arbejdernes Landsbank.

Arbejdernes Landsbank must comply with common European LCR (Liquidity Coverage Ratio) requirements for credit institutions. The requirement was fully phased in from 1 January 2018 and constitutes an important part of liquidity management.

Operational responsibility for compliance has been delegated to the Treasury Department, which constitutes the liquidity management function at Arbejdernes Landsbank. Market Risk, which is part of the Risk Department, calculates and monitors liquidity on a daily basis in relation to set frameworks.

The Treasury & Finance Department is responsible for short-term liquidity transactions and management, and for operational management of Arbejdernes Landsbank's liquidity so as to ensure compliance with all statutory requirements, internal policies and objectives. The Risk and Liquidity Committee assesses short-term and long-term liquidity developments in relation to the general commercial development of Arbejdernes Landsbank in the capital-market area as well as in deposits and lending.

In addition to regular liquidity forecasts and calculations of the excess liquidity cover, stress tests of Arbejdernes Landsbank's liquidity in the long term are carried out in order to reveal sensitivity to significant changes in ongoing terms of funding.

The Board of Directors has adopted a financial resources plan which defines initiatives to be launched if liquidity deteriorates relative to the adopted liquidity policy.

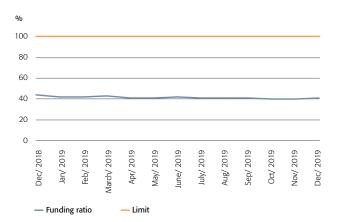
At the end of 2019, Arbejdernes Landsbank's LCR was calculated at 270% and is thus significantly higher than the 100% requirement. Based on Arbejdernes Landsbank's liquidity forecast, cash resources are expected to be adequate throughout 2020.

Table 27 LCR liquidity statement 2019

	Q1	Q2	Q3	Q4
LCR liquidity statement weight	ed average in	n DKK bn.		
Total liquidity buffer	20.8	21.3	20.6	20.0
Net outflow	7.6	7.8	7.6	7.4
LCR (%)	274.6	272.1	270.6	271.6

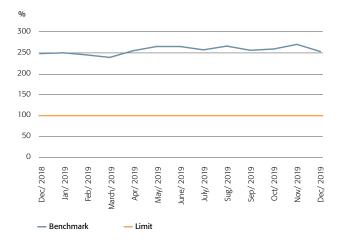
The funding ratio included in the supervisory diamond forms part of Arbejdernes Landsbank's management of its funding structure. Arbejdernes Landsbank is comfortably below the requirement of 1, as illustrated in Figure 3.

Figure 3 Funding ratio in the supervisory diamond



The liquidity benchmark also forming part of the supervisory diamond was implemented in June 2018, and Arbejdernes Landsbank comfortably meets the benchmark, and has done so since it was introduced.

Figure 4 Liquidity benchmark of the supervisory diamond



Future regulations for the NSFR aim to ensure stable funding profiles for individual banks, with focus on the relationship between the lifetime of assets and funding. The NSFR is calculated for a one-year time horizon. The requirement is expected to enter into force from 2021. Arbejdernes Landsbank already complies with the requirement, and it will be calculated and followed regularly so that Arbejdernes Landsbank will meet the requirement when it enters into force. Well in advance of the entry into force of the NSFR requirement, Arbejdernes Landsbank will implement the requirement in its liquidity policy and business processes.

Encumbered assets

To a certain extent, Arbejdernes Landsbank has encumbered assets in connection with market-risk-taking and liquidity transactions, including assets pledged as collateral at Danmarks Nationalbank for securities clearing and retail clearing.

Arbejdernes Landsbank uses collateralisation with other credit institutions for developments in the market value of Arbejdernes Landsbank's OTC derivative transactions and margin deposits in connection with derivatives traded on the stock market. Furthermore, Arbejdernes Landsbank pledges collateral with CCPs (central counterparties).

To a lesser extent, Arbejdernes Landsbank uses repurchase agreements in bonds as part of interest-rate-risk and liquidity management.

Table 28 **Encumbered assets**

	Carrying amount	Fair value	Carrying amount	Fair value
	2019 DKK mill.	2019 DKK mill.	2018 DKK mill.	2018 DKK mill.
	DKK IIIIII.	DKK IIIIII.	DKK IIIIII.	DKK IIIII.
Assets				
Encumbered assets				
Shares	0.0	0.0	0.0	0.0
Bonds	0.0	0.0	0.0	0.0
Other assets *)	1,328.5	1,328.5	1,469.6	1,469.6
Total encumbered assets	1,328.5	1,328.5	1,469.6	1,469.6
Unencumbered assets				
Shares	1,060.4	1,060.4	1,446.9	1,446.9
Bonds	20,859.8	20,859.8	18,834.3	18,834.3
Other assets	35,775.3	35,882.2	33,355.7	33,483.4
Total unencumbered assets	57,695.5	57,802.4	53,636.9	53,764.6
Collateral received, available for encumbrance				
Bonds at fair value				
Encumbered collateral	87.7	87.7	302.7	302.7
Unencumbered collateral	132.9	132.9	124.6	124.6
Total bonds at fair value	220.6	220.6	427.3	427.3
Encumbered assets/collateral received				
Encumbered assets and collateral	1,416.2	1,416.2	1,772.3	1,772.3
Counterpart liabilities	477.6	477.6	614.1	614.1

^{*)} Encumbrance related to VP settlement and derivative transactions.

Operational risk

Operational risk means the risk of losses as a consequence of inappropriate or incomplete internal procedures, human errors and systems failure, or as a consequence of external events, including legal risks.

Operational risks are categorised according to the seven types of risk defined by the CRR:

- Employment practices and workplace safety
- External fraud
- Business disruption and system failures
- Internal fraud
- Clients, products, and business practice
- Execution, delivery and process management
- Damage to physical assets

Policies

The Board of Directors has laid down a policy for operational risk, the purpose of which is to create an overview of operational risks, minimise the number of errors, and reduce losses at Arbejdernes Landsbank due to operational errors, taking into account related costs.

Arbejdernes Landsbank wants an open culture among its employees aimed at increasing the awareness of operational risks and ensuring knowledge-sharing among employees.

To maintain an acceptable operational risk level, the policy includes a definition of risk appetite as determined by the Board of Directors. Risks exceeding the defined risk appetite are assessed by the Board of Directors every six months.

Management and monitoring

All activities in the organisation are associated with operational risks. In order to reduce the risk of operational events leading to significant losses, Arbejdernes Landsbank monitors and manages operational risks.

Management of operational risk, including the role as risk facilitator, is anchored in the Finance Department, while general issues concerning operational risk are managed by the Operational Risk Committee.

The business managers are responsible for day-to-day risk management.

The risk identification process, which is carried out at least once a year, is prepared in collaboration with the business managers. An evaluation is performed of the risk scenarios and the risk exposures, and this evaluation

includes an assessment of frequency and financial impact. The risk identification process supports risk reduction and contributes to stronger awareness of operational risks in the organisation.

Developments in operational risk are monitored continuously to provide the best possible foundation for operational risk management.

Loss events

Arbejdernes Landsbank registers and categorises loss-making events of more than DKK 5,000, both with respect to actual losses and potential loss situations. Each event report must include a description of the event and state the cause of the error and the source of loss. The systematic registration and classification is used to manage the operational risks and create a record of experience and knowledge-sharing in the organisation.

Depending on the specific operational event, management of losses comprises an assessment and, if necessary, an adjustment of Arbejdernes Landsbank's organisation and operations in the form of segregation of duties, controls, employee competences, business procedures, physical security, etc.

The majority of loss events occurring at Arbejdernes Landsbank in 2019 were events with minor financial consequences, and they were primarily in the categories external fraud; clients, products and business practices; and execution, delivery and process management.

Reporting

There is ongoing registration of identified events, with reports to the CRO, the Executive Management and the Board of Directors, according to more detailed criteria stated in the risk policy.

The reports on developments in operational loss events are sent quarterly to the Executive Management and the Board of Directors.

The business managers can access a list of registered events within their areas of responsibility.

Fraud

External fraud primarily concerns abuse of credit card schemes and online banking fraud, for example in the form of phishing for customer information through fraudulent emails and text messages. Arbejdernes Landsbank is aware that increased digitisation, with ever more communication taking place online, may add to the risk of external fraud

online in the form of cybercrime. Most cases of attempted fraud are prevented by Arbejdernes Landsbank's IT supplier, BEC, and through internal control environments and alert employees.

IT security

In the assessment of Arbejdernes Landsbank's operational risk, IT constitutes a significant area. IT is essential to support business activities at Arbeidernes Landsbank, and consequently, it is vital to protect the IT environment at Arbejdernes Landsbank against loss of availability, integrity and confidentiality. In particular, the growing cyber threat has led to increased focus on IT security. In 2019, the Board of Directors decided to take out insurance against cybercrime in order to reduce the risk.

The Head of IT Security at Arbejdernes Landsbank is part of the 2nd line in the organisation. The Management also regularly considers IT security.

Arbejdernes Landsbank's work with IT security is based on various standards and best practice guidelines. This includes increased focus on safeguarding the critical systems managed by BEC, through ongoing supplier management ensuring that the IT systems at Arbejdernes Landsbank maintain the required level of security.

General Data Protection Regulation (GDPR)

The Bank has appointed a Data Protection Officer (DPO) to ensure compliance with data protection regulations.

The function of the DPO is to advise the Bank, and to monitor compliance with data protection regulations.

The DPO at Arbejdernes Landsbank is part of the 2nd line in the organisation and reports to the Executive Management and the Board of Directors.

Compliance

Operational risk includes compliance risks, which means the risk that Arbejdernes Landsbank is not operated according to legal and statutory requirements, standards on the market and good business ethics.

Arbejdernes Landsbank has an independent Compliance Department anchored in the Risk Department. The aim of the Compliance Department is to assist the Management in ensuring compliance with current legislation, market standards and internal rules, thus identifying and reducing the risk that Arbejdernes Landsbank is ordered to take restrictive measures, suffers loss of reputation, or that Arbejdernes Landsbank or its customers suffer significant

financial losses. The Compliance Department regularly reviews critical business procedures in order to assess risks and recommendations for limiting each risk.

The Risk Department, including the Compliance Department, is subject to special conditions in which variable remuneration components within the framework of the collective agreement are not affected by changes in the results of Arbeidernes Landsbank and depend exclusively on the department's and the employee's own performance.

Money laundering risks

Arbejdernes Landsbank has strong focus on anti-money laundering (AML), including risk mitigation measures to be implemented in order to prevent abuse of Arbejdernes Landsbank for money laundering and financing of terrorism.

Under the management of the person responsible for money laundering, the task of the AML Department is to ensure that Arbejdernes Landsbank complies with the Act on Measures to Prevent Money Laundering and Financing of Terrorism as well as EU regulations on transfers of funds and combating terrorism. The person responsible for money laundering issues refers directly to the Executive Management.

Capital need

The calculation of capital need to cover operational risk at Arbejdernes Landsbank is based on the Basic Indicator Approach. At the end of 2019, the operational risk amounted to 10.5% of the total risk exposure, which results in a capital requirement (8% requirement) of DKK 297.6 mill.

Other risks

Business risk

Business risk is the risk of losses due to changes in external conditions or events which may harm the image of Arbejdernes Landsbank, or the operating income, including strategic risks.

The risk becomes apparent in unexpected falls in revenues or unexpected rises in costs.

Examples of reasons may be:

- Sharpened competitive pricing leading to a drop in business volume or falling revenues on the existing volume of business
- Increasing product-development costs to match new products from competitors
- Increasing marketing costs arising from negative press coverage
- Incorrect estimates of revenues from new activities

Arbejdernes Landsbank continually assesses this type of risk, and always when setting the individual solvency need.

Property risk

Property risk is the risk of losses on Arbejdernes Landsbank's portfolio of properties, arising from a general drop in property prices.

Arbejdernes Landsbank had a portfolio of properties of DKK 1,135.2 mill. at the end of 2019. The properties are primarily used for operation of the Bank. In addition, small parts of certain properties are rented out as residential properties or to businesses.

The properties are located throughout Denmark, although in terms of carrying amount there is an overweight in Greater Copenhagen.

The sensitivity of measurements regarding Arbejdernes Landsbank's properties is expressed by a positive change in the return on properties of 0.5 percentage points, which will reduce the value of the properties by approx. DKK 115.2 mill.

Remuneration risk

Among other things, the pay policy contains guidelines for remuneration to the Board of Directors and the Executive Management of Arbejdernes Landsbank. The Management makes regular assessments, at least once a year, that this is the case.


The pay policy stipulates that the Management must be paid remuneration in conformity with the market and which reflects the Management's work for Arbejdernes Landsbank. The pay policy also stipulates that the remuneration paid to the Board of Directors and the Executive Management must be a fixed remuneration, such that no form of incentive pay is included. The same applies to the employees in the management group, the Group's Chief Audit Executive, the CRO and the Head of Compliance.

Employees at Internal Audit and the Risk Department are subject to special conditions in which variable remuneration components within the framework of the collective agreement are not affected by changes in the results of Arbejdernes Landsbank and depend exclusively on the department's and the employee's own performance.

Similarly, other risk takers and employees in control functions are not paid variable remuneration components outside the framework of the collective agreement.

Page 22 of the Annual Report for 2019 describes the basis for the Nomination and Remuneration Committee established by the Board of Directors. Pages 25-29 as well as note 9 describe the remuneration etc. paid to the Board of Directors, the Executive Management and other risk takers etc. who significantly influence the risk profile.

The group of employees (risk takers) with significant influence on the risk profile is adjusted when employees leave and are replaced by new ones, and/or based on an assessment of employees' functions and job content.



Exposure classes

Exposure classes are calculated using the standard method for credit risk pursuant to Articles 111-141 of the CRR. $Exposures\ are\ calculated\ after\ impairment\ charges\ and\ before$ taking account of the effects of credit risk reductions.

Table B1 Development and average for exposures with credit risk

	Average	Status	Status	Status	Status	Status
	2019	31.12.2019	30.09.2019	30.06.2019	31.03.2019	31.12.2018
	DKK mill.	DKK mill.	DKK mill.	DKK mill.	DKK mill.	DKK mill.
Exposures to central governments and central banks	3,806.7	3,675.1	3,004.7	3,726.7	3,740.5	4,886.6
Exposures to institutions	1,446.9	1,510.6	2,074.4	1,243.5	1,157.1	1,248.6
Exposures to companies	5,855.7	6,501.6	5,680.5	5,603.7	5,587.6	5,905.2
Retail exposures	24,270.3	25,246.2	25,233.6	24,378.6	23,434.0	23,059.0
Exposures secured by mortgages on real property	5,348.4	5,501.2	5,542.8	5,292.9	5,265.3	5,140.1
Exposures in default	532.6	475.0	469.8	531.6	686.5	500.2
Exposures with particularly high risk	283.4	239.9	273.9	298.2	302.0	303.1
Investment associations	8.9	10.9	6.4	8.9	8.7	9.4
Share exposures	979.3	1,049.4	834.8	965.6	976.3	1,070.5
Other exposures	2,143.8	2,160.5	2,159.9	2,158.5	2,177.9	2,062.4
Total exposures with credit risk	44,676.0	46,370.2	45,280.7	44,208.2	43,335.7	44,185.1

Table B2 Items recognised in the balance sheet *) broken down by remaining maturity

End of 2019

	On demand	0 - 3 months	3 months to 1 year	1-5 years	More than 5 years
	DKK mill.	DKK mill.	DKK mill.	DKK mill.	DKK mill.
Exposures to central governments and central banks	692.3	2,981.3	0.5	0.9	0.0
Exposures to institutions	605.8	338.9	0.0	105.2	0.4
Exposures to companies	619.8	1,261.4	1,130.3	508.9	667.4
Retail exposures	157.5	881.0	1,942.7	6,426.7	6,679.0
Exposures secured by mortgages on real property	52.1	146.4	376.7	930.2	1,040.8
Exposures in default	55.5	29.1	97.0	169.9	95.5
Exposures with particularly high risk	74.2	7.5	39.5	14.9	23.8
Investment associations	0.0	0.0	0.0	0.0	10.9
Share exposures	0.0	0.0	0.0	0.0	1,049.4
Other items	200.9	440.5	18.1	111.0	1,291.4
Total items recognised in the balance sheet	2,458.1	6,086.2	3,604.8	8,267.7	10,858.6

End of 2018

	On demand	0 - 3 months	3 months to 1 year	1-5 years	More than 5 years
	DKK mill.	DKK mill.	DKK mill.	DKK mill.	DKK mill.
Exposures to central governments and central banks	656.4	4,228.4	0.6	1.0	0.0
Exposures to institutions	596.3	132.3	0.0	55.8	0.4
Exposures to companies	606.5	1,143.3	994.7	616.3	442.3
Retail exposures	117.8	901.6	1,859.2	6,349.7	6,346.3
Exposures secured by mortgages on real property	54.3	156.2	426.1	967.9	997.2
Exposures in default	34.9	44.8	95.0	173.2	87.3
Exposures with particularly high risk	128.5	15.5	46.0	10.7	5.1
Investment associations	0.0	0.0	0.0	0.0	9.4
Share exposures	0.0	0.0	0.0	4.0	1,066.5
Other items	259.4	415.0	55.7	47.5	1,125.3
Total items recognised in the balance sheet	2,454.2	7,037.2	3,477.2	8,226.1	10,079.9

^{*)} Items recognised in the balance sheet are calculated according to the standard method in the CRR

Table B3 Distribution by sector of exposure classes at the end of 2019

		DKK mill.	Companies DKK mill.	Retail DKK mill.	on real property DKK mill.	Default DKK mill.	,	Investment associations DKK mill.	Shares DKK mill.	Other items DKK mill.	Total DKK mill.	which SMEs DKK mill.
Public authorit	ies 1.7	0.0	118.8	40.0	0.1	0.1	0.0	0.0	0.0	0.0	160.7	
Business												
Agriculture, hunting, forestry and fisheries	0.0	0.0	0.1	50.0	1.3	4.1	0.0	0.0	0.0	0.0	55.6	49.8
Industry and extraction of raw materia	f	0.0	635.3	304.9	8.3	7.6	0.0	0.0	4.8	0.0	960.9	615.3
Energy supp	oly 0.0	0.0	37.3	6.7	0.2	0.0	0.0	0.0	0.1	0.0	44.3	43.7
Building and construction		0.0	249.0	575.5	35.1	23.0	0.0	0.0	0.7	0.0	883.3	703.7
Trade	0.0	0.0	1,403.6	1,235.4	46.2	18.2	0.0	0.0	3.6	0.0	2,707.1	1,879.4
Transport, hotels and restaurants	0.0	0.0	106.1	323.3	23.3	20.6	0.0	0.0	0.0	0.0	473.4	440.0
Information communica		0.0	519.1	128.4	9.0	1.8	0.0	0.0	2.2	0.0	660.6	145.4
Financing and insuran	ce 3,673.4	1,510.6	747.4	226.7	10.6	37.7	130.1	8.2	836.0	0.0	7,180.8	829.3
Real propert	ty 0.0	0.0	640.1	428.1	92.1	49.7	97.1	0.0	15.2	0.0	1,322.2	1,095.1
Other busin	ess 0.0	0.0	1,858.0	1,397.5	69.5	19.0	12.7	2.7	186.8	0.0	3,546.2	2,165.3
Total business	3,673.4	1,510.6	6,196.1	4,676.5	295.5	181.7	239.9	10.9	1,049.4	0.0	17,834.1	7,967.0
- of which SMEs			3,221.9	4,476.0	269.0						7,967.0	
Private	0.0	0.0	186.6	20,529.6	5,205.6	293.2	0.0	0.0	0.0	0.0	26,215.0	
Other items	0.0	0.0	0.0	0.0	0.0	0.0	0.0	0.0	0.0	2,160.5	2,160.5	
Total	3,675.1	1,510.6	6,501.6	25,246.2	5,501.2	475.0	239.9	10.9	1,049.4	2,160.5	46,370.2	

Table B4 Credit risk broken down by exposure category

	2019 DKK mill.	2018 DKK mill.
Exposures to companies	117.1	103.6
Retail exposures	352.5	213.2
Exposures secured by mortgages on real property	11.2	7.6
Exposures in default	5.9	6.0
Exposures with particularly high risk	0.0	2.3
Total items with credit risk	486.8	332.6

Table B5 Exposures with counterparty risk

	2019 DKK mill.	2018 DKK mill.
Currency contracts		
Forward contracts/futures	79.6	72.9
Interest-rate contracts		
Forward contracts/futures/repo/reverse	17.6	6.9
Interest-rate swaps and swaptions	82.3	102.3
Total	179.4	182.5

AKTIESELSKABET



CVR. no. 31 46 70 12, Copenhagen

Panoptikonbygningen

Vesterbrogade 5 · 1502 Copenhagen V Phone +45 38 48 48 · www.al-bank.dk